T255



Sub-Compact, Series 1 25.3 HP



Packed with features to help accomplish your goals

This tractor is proof that good things can come in small packages. The T255 enables brings you greater power without compromising on maneuverability, backed by a powerful engine and ergonomic operator controls.



1. Linkage for optional loader





4. Throttle lever



5. One-touch open hood



2. 2-range HST



all-weather cabin






6. Large-volume fuel tank



Ergonomic features for enhanced productivity

A wide operator cabin with a flat floor offers good visibility and ample leg room, promoting comfortable operation. All controls are within arm's reach, including a dial to control the cutting height of the midmount implement. The accelerator, brake pedal, differential lock, and parking brake are easily accessible on the floor of the cabin, located precisely where you expect them to be. These features make this tractor easy to operate, even for novice drivers.



3-point hitch with powerful lift capacity

The 3-point linkage on the rear has an impressive lift capacity that reaches the end ball joint. The rear PTO control can be used to adjust rpm based on the task, increasing it for more intensive ground engagement like slashing or digging.



High torque, water-cooled Yanmar diesel engine

The Japanese made Yanmar engine offers more torque with less revs compared to competitors in its class. Since it is water cooled, the engine warms up faster and stabilized temperature more effectively while the tractor is running. The engine is also Tier 4 certified, including for noise emission standards.



2-range hydrostatic transmission for smooth operation

Accompanied by the power steering, the responsive 2-range hydrostatic controls on this tractor ensures a smooth ride. It reduces the need for operator effort, particularly while operating the optional front-end and rear implements.



Mid-mount linkage for mowing implements

The mid-mount linkage on the tractor allows easy installation for a mower up to 54 inches wide. Cutting height can be adjusted easily during operation using the dial on the operator console, so patches of overgrowth can be tackled more efficiently.



Foldable ROPS for storage in low-ceiling structures

The Roll Over Protective Structure (ROPS) of the tractor is designed to be folded, allowing for easy storage in low-ceiling garages or sheds.

Technical specifications

ENGINE	
Engine manufacturer	Yanmar 3TNV76F
Туре	Natural Aspiration
Gross engine power	25.3 HP
PTO power	19.7 hp 14.5 kW
Rated engine speed	3000 rpm
No. of cylinders	3
Displacement	68.1 cu. in. 1116 cc
Air cleaner	Single Dry
Alternator	12V, 40A
Fuel system	IDI
POWERTRAIN	
Transmission type	Synchro-Shuttle/HST
No. of speeds	Infinite / 2-range
Max. traveling speed	SS: 16.6 kmph (10.3 mph) HST: 16.9 kmph (10.5 mph)
Brakes	Wet Disc
Steering	Hydrostatic
Clutch	Dry Single Plate
CAPACITIES	
Fuel tank	5.81 gal 22 L
Coolant	3.8 qt 3.6 L
Crankcase	2.9 qt 2.7 L
Transmission/Hydraulics system	3.7 gal 14 L
Front axle	3.7 qt 3.5 L

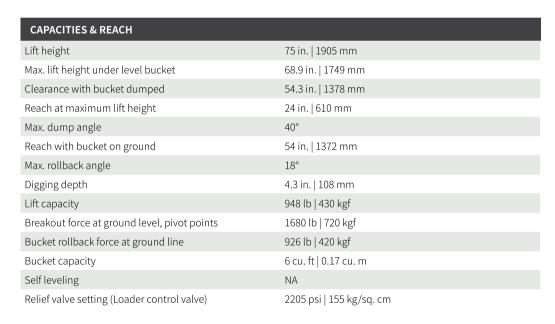
РТО		
PTO type	Transmission PTO with ORC / Independent	
PTO control	Electric / Hydro	
PTO rear	540 rpm	
HYDRAULIC SYSTEM		
Pump type	Single Gear Pump	
Implement flow	4.18 gpm 15.82 l/min	
Steering flow	2.77 gpm 10.48 l/min	
Total flow	6.95 gpm 26.3 l/min	
Category, 3-point hitch	I (N)	
Hitch lift capacity	1214 lb 551 kg	
Hitch lift capacity at 24 inches behind link ends	1101 lb 499 kg	
Lift control type	Position	
No. of standard remote valves	Optional (1)	
DIMENSIONS & WEIGHTS		
Overall length with 3-point hitch	100.5 in. 2553 mm	
Overall width	45.8 in. 1164 mm	
Wheelbase	57.5 in. 1460 mm	
Height to top of ROPS	91.3 in. 2320 mm	
Min. ground clearance	9.4 in. 240 mm	
Min. turn radius with brakes	88.58 in. 2250 mm	
Min. turn radius without brakes	100 in. 2540 mm	
Weight with ROPS	1638 lb 743 kg	
STANDARD TIRES		
R1 Agricultural - Front	6.0-12	
R1 Agricultural - Rear	9.5-16	
R4 Industrial - Front	20x8.0-10	
R4 Industrial - Rear	27x12.5-15	

TX25P Front-End Loader

Attachments

Enhance the functionality of your TYM sub-compact tractor with the TX25P front-end loader. With impressive lift capacity and height, this TYM front-end loader can help you lift, move and handle material more effectively.

Lift height	75 in. / 1905 mm
Lift capacity	948 lb / 430 kgf
Bucket capacity	6 cu. ft / 0.17 cu. m





DIMENSIONS & WEIGHTS	
Overall height in carry position	41.4 in. 1052 mm
Depth of Attachment (to the back of the inner shell)	18.4 in. 467 mm
Height of Attachment	19.1 in. 484 mm
Length of Attachment (to pivot point)	24.1 in. 613 mm
Weight of boom & quick attach mechanism (1)	284.4 lb 129 kg
Weight of mounting frame (2)	119 lb 54 kg
Weight of bucket (3)	145.5 lb 66 kg
Loader total weight (1+2+3)	549 lb 249 kg
Lift cylinder	1.8x1.2 in. 45x30 mm
Bucket cylinder	1.6x1.0 in. 40x25 mm
Attachment used for specification	52 in. 1320 mm
CYCLE TIMES	
Boom raising time	4.2 sec
Boom lowering time	2.6 sec
Bucket rollback time	1.8 sec
Bucket dumping time	2.9 sec
COMPATIBLE BUCKET SIZES	

TYM's multi-purpose buckets are capable of bulldozing, scraping, loading, metering, moving, and clamping material.

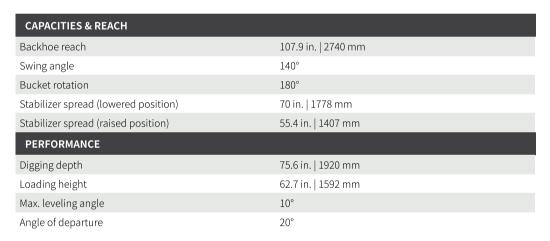
50" Front-End Loader bucket

TB60 Backhoe

Attachments

The TYM TB60 backhoe attachment is engineered to maximize the efficiency and enhance the productivity of your Series 1 sub-compact tractor.

Digging depth	75.6 in. / 1920 mm
Loading height	62.7 in. / 1592 mm
Backhoe reach	107.9 in. / 2740 mm





DIMENSIONS & WEIGHTS	
Transport overhang	38.9 in. 990 mm
Transport height (max.)	71.1 in. 1806 mm
COMPATIBLE BUCKET SIZES	

TYM's multi-purpose buckets are capable of bulldozing, scraping, loading, metering, moving, and clamping material.

9" backhoe bucket	12" backhoe bucket
16" backhoe bucket	18" backhoe bucket

MM60R Mid-Mount Mower

Attachments

Built with 60-inch working width cutting deck and 5.12-inch transport height, the TYM MM60R mid-mount mower attachment is designed to optimize your cutting time and improve cut quality.

Blade velocity	18362 fpm
Blade length	20.8 in. / 528.3 mm
Working width	60 in. / 1524 mm



GENERAL	
Туре	Side discharge
Mounting method	Parallel linkage
Lift linkage type	Lower link lift
Adjustment of increment	Dial gauge
Dial gauge hole	7 EA
Dial gauge gab between hole	0.5 in. 12.7 mm
Dial gauge total gab	3 in. 76.2 mm
Universal joint	Ø21.6x525L
Wheel	4 EA
Assistant wheel	1 EA
Belt	V-Belt
Color	RED

DIMENSIONS & WEIGHTS	
Working width	60 in. 1524 mm
Length	1.5 in. 38.2 mm
Width	2.9 in. 74.3 mm
Height	0.3 in. 7.2 mm
Deck thickness	0.13 in. 3.3 mm
Weight	272 lb 123.4 kg
Cutting height	≈1-4 in. 25.4-101.6 mm
Transport height	≈5.12 in. 130 mm
PERFORMANCE	
No. of blades	3 EA
Blade velocity	18362 fpm
Blade length	20.8 in. 528.3 mm
Power rating	20-25 hp 14.9-18.6 kW

Upgrades for the Series 1, T255

Complement the capabilities of your TYM tractor with compatible accessories and options.

Accessories

Front counterweights

Mulching kits



Options

Tire	R1 Agricultural Tires	F 6.0 - 12	R 9.5-16
Tire	R4 Industrial Tires	F 20x8.0 - 10	R 27x12.5-15



Designed for your world

TYM creates tractors that bring together alluring form, advanced function and accessible value. Through Korean expertise in design, engineering and manufacturing, the company helps owners overcome every obstacle as they shape the world around them.

Headquartered in Korea with distribution across North America, Europe, and Asia, and assembly operations in the USA, TYM has been empowering customers for over 70 years.

www.tym.world